STEP-BY-STEP GUIDE: HOW TO EXTEND YOUR STUDY PERMIT (SP) WITHIN CANADA

How to apply:	Sign in to your <u>IRCC secure account</u>	
When to apply:	3 months before your current SP expires	
Cost: Processing	\$150 CAD	
Time:	Check the IRCC processing time website	
Application Form:	IMM5709 (Change conditions, Extend my	
	stay or Remain in Canada as a student form)	

Please remember that this information may change, and this guide is not a legal document. It is reviewed and updated by MacEwan International's Regulated Canadian Immigration Consultants (RCICs) and Regulated International Student Immigration Advisors (RISIAs) in compliance with the Immigration and Refugee Protection Act and the Regulations (IRPA & IRPR). Always refer to Immigration, Refugees and Citizenship Canada (IRCC) for the most up-to-date information.

Gather your required documents:

Please note:

- Documents should be issued within 30 days of submitting your application
- If you are required to provide several documents in one section, you must scan all of them as one PDF document (the size limit is 4 MB)
- Your documents must be in English or French, if not, provide the English or French translation by a certified translator, or if a translation cannot be provided by a certified translator, it must be accompanied by an affidavit.

Documents that are required for all students:

- Study Permit extension letter (request from international@macewan.ca, by emailing an <u>international general request form</u>. Allow 5 business days for processing).
- Proof of means of financial support (an official bank statement for the past 4
 months, a letter from your parents stating that they will financially support you, etc.)
 Passport (a copy of the page with your name, date of birth, passport number,
 expiry date and a copy of every page that has stamps, visas, markings or
 signatures from Canada or other countries)
- Digital passport-sized photo
- · Verification of enrolment
 - a) Credit programs: Download <u>verification of enrollment</u> from myStudentSystem
 - b) PD Certificate: Complete a form
- Request official transcripts

Additional documents you might need:

- Provincial Attestation Letter (PAL) if required
- Immigration Medical Exam
- Family Information Form (IMM5707)
- Biometrics
- Client Information Letter (a letter of explanation where you list all additional information you need an immigration officer to know about you)

STEP

ONE

Create or sign in with your GCKey or Sign-in Partner account on the IRCC website.

STEP

TWO

Click on "Apply to come to Canada" and on "Visitor visa, study and/or work permit. Then answer the questions to generate a checklist of required application forms and documents.

Start an application

Apply to come to Canada

Includes applications for visitor visas, work and study permits, Express Entry and International Experience Canada. You will need your personal reference code if you have one.

If you're applying for a study permit, we encourage you to <u>apply using the IRCC Portal.</u>

Note: You **must** apply through this portal (IRCC secure account) if you're applying with a family member who needs a work permit.

Refugees: Apply for temporary health care benefits

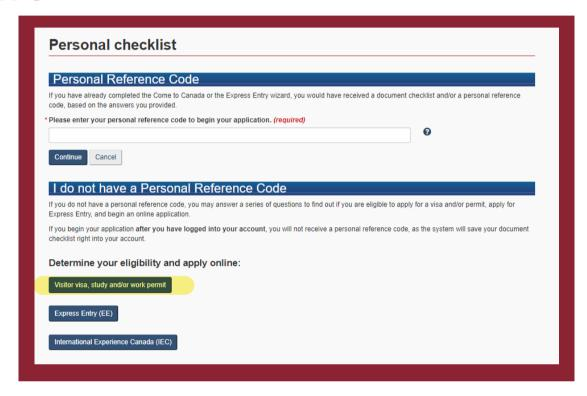
Use this application if you are a protected person or refugee claimant who wants to apply for the Interim Federal Health Program.

<u>Citizenship: Apply for a search or proof</u> <u>of citizenship</u>

Use this application to apply for proof of citizenship (citizenship certificate) or to search citizenship records.

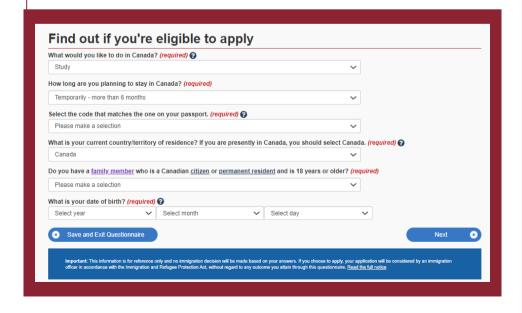
STEP (Continued)

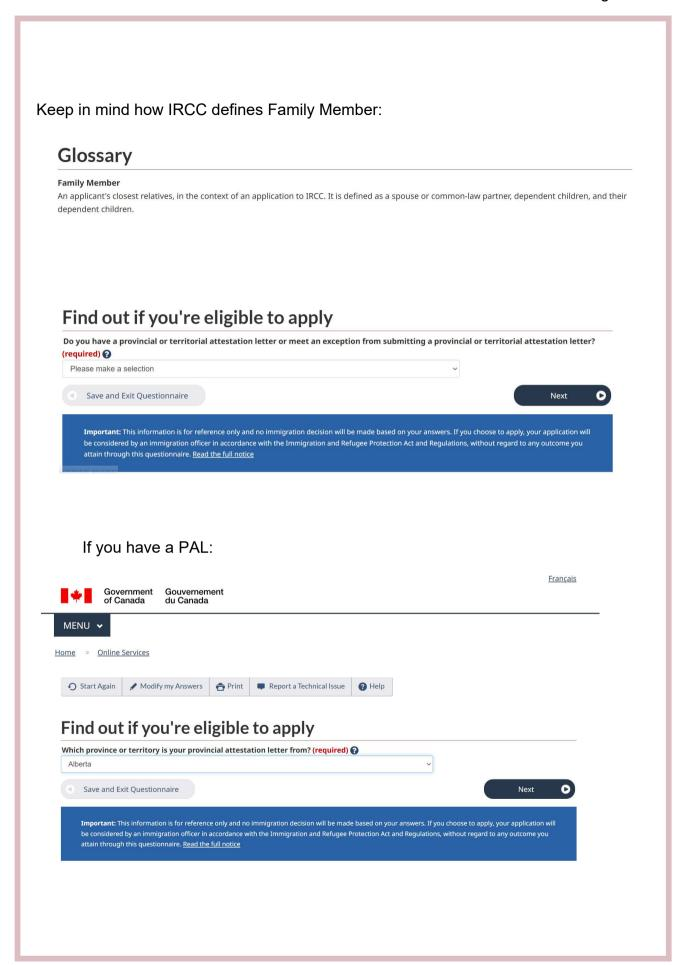
TWO



THREE

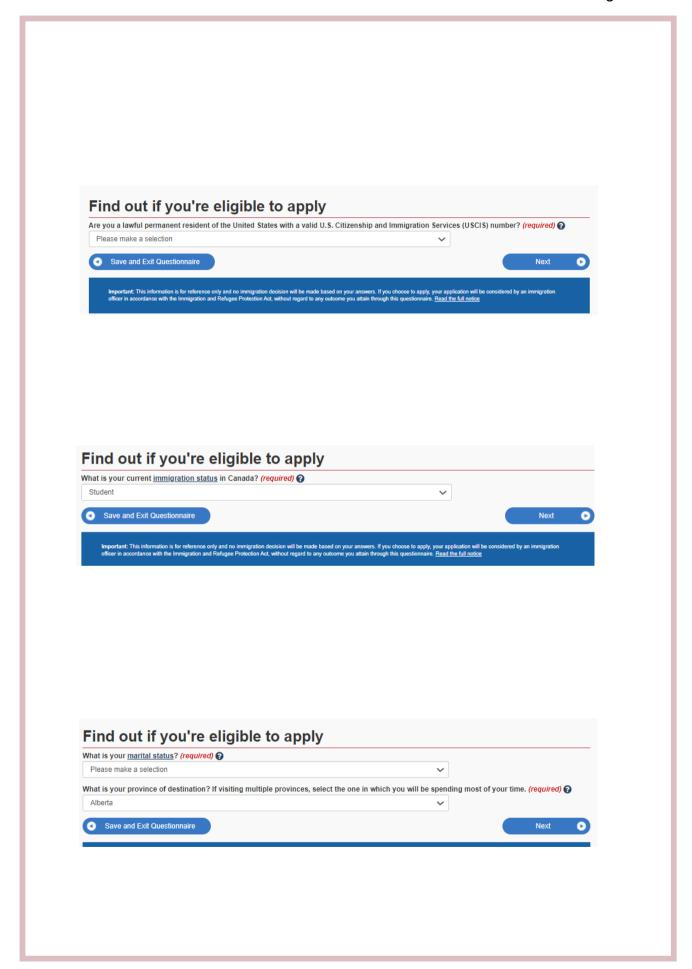
Answer the questions.

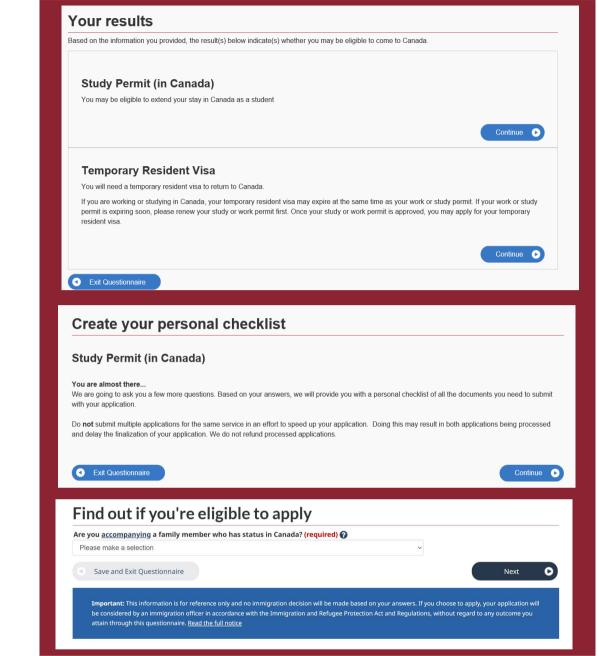




If you $\underline{\text{meet the exception}}$ please create a word document following the template below.

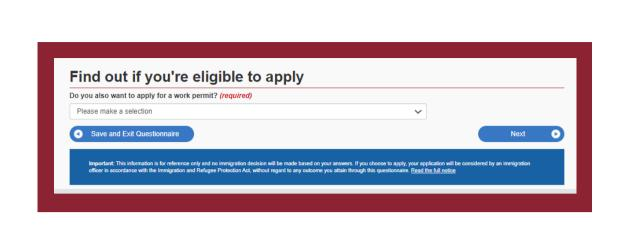
Confirmation of PAL Exception		
DATE		
Name:		
Date of Birth:		
Passport Number:		
UCI:		
Dear IRCC Officer,		
I am writing to confirm that I am eligible for website.	the PAL exception, as outlined on the <u>IRCC</u>	
[Include the exception that applies to your	case.]	
If you need to extend your study permit:		
I am in the process of extending my study p level and designated learning institution (D	ermit to continue studying at the same program LI) where I was initially admitted.	
Sincerely,		
NAME EMAIL ADDRESS		
Phone Number		



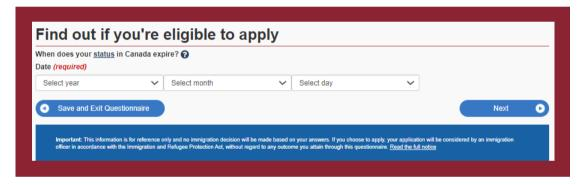


If you are in one of the programs below, you will need to reply to the below question "yes, I wish to apply for a Co-op Work Permit." You will need to email international@macewan.ca and request a Co-op Work Permit (extension) letter.

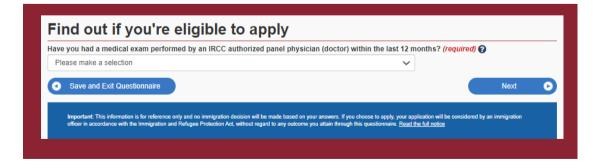
Acupuncture Diploma	Library and Information Technology Diploma
Arts and Cultural Management (Diploma and bachelor's degree)	Massage Therapy Diploma
Bachelor of Commerce (Co-op majors)	Office Assistant Program Massage Therapy Diploma
Bachelor of Communication Studies	Paralegal Studies Diploma
Bachelor of Early Childhood Curriculum Studies	Police and Investigations Diploma
Bachelor of Fine Arts – Music Theatre Performance Major	Psychiatric Nursing Diploma
Bachelor of Psychiatric Nursing	Physical Therapist Assistant & Occupational Therapist Assistant Diploma
Bachelor of Science in Nursing	Public Relations
Bachelor of Social Work	Social Work (Diploma and bachelor's degree)
Child and Youth Care (Diploma and bachelor's degree)	Special Needs Educational Assistant Certificate
Correctional Services Diploma	Speech Language Pathologist Assistant Diploma
Diploma Emergency Communications and Response Certificate	Travel Diploma

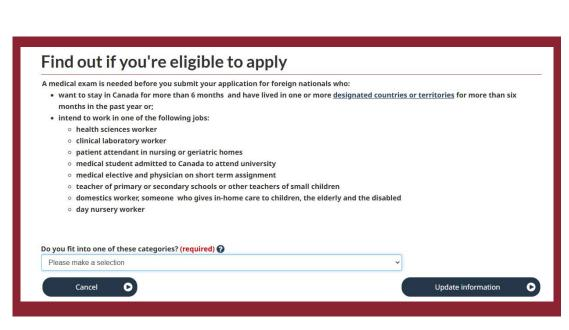


Check your current study permit expiry date.

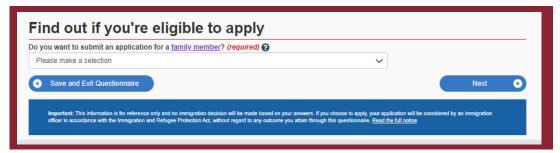


If you never had a medical exam or it has already expired (12 months), and you intend to work in one of the listed jobs, and/or you are in a program which has a work-integrated component which requires you to work with vulnerable populations, you need a medical exam.





If you completed an IME within 5 years of submitting your new application, include the IME you have had and merge it with an explanation that you meet current exemption policy

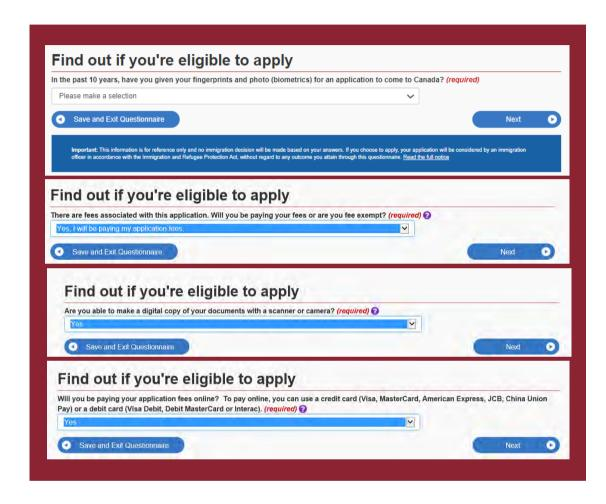


"An applicant's closest relatives, in the context of an application to <u>IRCC</u>. It is defined as a spouse or common-law partner, dependent children, and their dependent children."



Please check if your biometrics are valid here.

If your biometrics are expiring soon, please talk to an International Student Specialist.

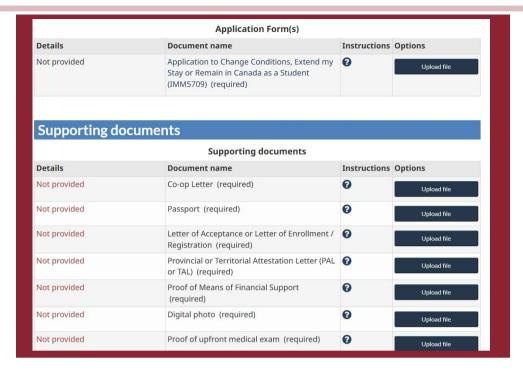


Review your answers. If you have questions, book an appointment with an International Student Specialist at MacEwan International - international@macewan.ca.

STEP

FOUR

Review your document checklist



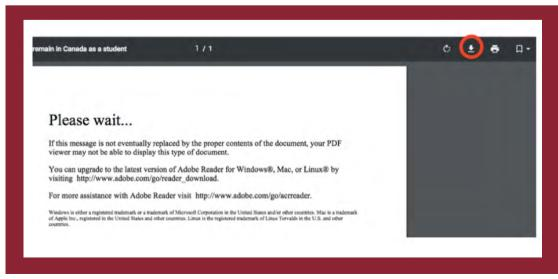
STEP

FIVE

Download an application form and save it as a PDF file in the folder on your computer.

Make sure you have <u>AdobeReader</u> installed on your computer. Click on the "Application to Change Conditions, Extend my Stay or remain in Canada as a Student (IMM5709) form. You will see a note "Opens a new window" and a small watch/curser will appear. Please wait, the form is being downloaded. If you receive a message "Please wait" when you are downloading a form:

- Click on the download arrow at the top right to save the file onto your computer
- If you do not see the arrow, move your cursor to the top of the screen and it will appear
- Go to the folder where you saved this form and right click the mouse to open it with Adobe Reader



STEP

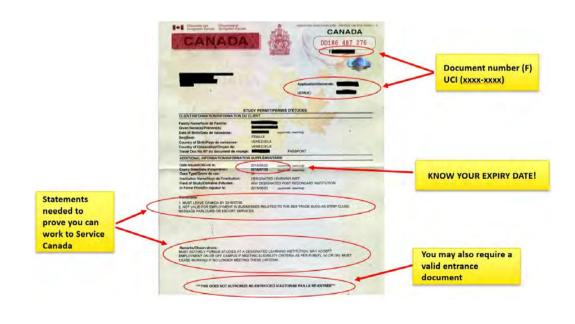
Fill out your IMM5709 application form.

SIX

IMM5709: "Application to change conditions, extend my stay or remain in Canada as a student" form truthfully.

Help with commonly asked questions on the form:

What is a UCI?	Unique Client Identifier or Client ID. Has this format: 0000-0000 or 00-0000-0000
Where can I find a document number?	It appears on official immigration documents (TRV, Study Permit, etc). It starts with an F and followed by numbers
What is MacEwan's Designated Learning Institution (DLI) number?	O19092022262
Duration of expected study	From: date you will submit the application To: check your study permit extension letter
Funds available for my stay	The amount should match the total amount of funds you are showing as proof
Current country or territory of residence	Canada
Example of how to write an address	a) Address: 10700 104 Avenue NW Street No.: 10700 Street Name: 104 Avenue b) Address: App 2020, 10500 Jasper Avenue NW Apt/Unit: 2020 Street No.: 10500 Street Name: Jasper Avenue NW
Have you every applied to remain in Canada	Say yes, and list the year of your first application submission and, if applicable, extension, refusal, denial, etc.
If you need help, please book an appointment with MacEwan international student specialist.	



STEP	Validate your application form IMM5709 and upload it.
SEVEN	
STEP	Upload your application documents.
EIGHT	

Make sure you merge all the pages of each required document into one PDF document and upload it.

STEP

Pay the applicable fees and submit your application.

NINE

Once you submit your application you will see a "Congratulations!" notice on the page. After that you will receive an "acknowledgement of receipt" email into your IRCC account.

AFTER YOU APPLY

If you apply for a study permit extension before the expiry date of your current study permit, you can continue to study in Canada under the original/current study permit conditions until IRCC makes a decision on your study permit extension application. Even if your current study permit expires before the decision is made on your study permit application, you can continue study and/or work under your current study permit conditions. This period is called "maintained status." Remember: If you leave Canada during this time, you will lose this maintained status and after re-entering Canada, you cannot resume study or work until you have received your new study permit. You should monitor your email account for your application update or check your application status at: https://www.canada.ca/en/immigrationrefugeescitizenship/services/application/check-status.html